# Study of the Durability of Doped Lanthanum Manganite Cathode Materials under "Real World" Air Exposure Atmospheres

P. Singh,<sup>1</sup> R. Ramprasad,<sup>1</sup> M. K. Mahapatra,<sup>1</sup> B. Hu,<sup>1</sup> V. Sharma,<sup>1</sup> S. T. Misture,<sup>2</sup> and N. Q. Minh<sup>3</sup>

<sup>1</sup>Department of Materials Science and Engineering & Center for Clean Energy Engineering, University of Connecticut, CT <sup>2</sup>Materials Science and Engineering, Inamori School of Engineering, Alfred University <sup>3</sup>Center for Energy Research, University of California San Diego

### WORK PERFORMED UNDER AGREEMENT DE-FE - 0009682

15<sup>th</sup> Annual SECA Workshop July 22-23, 2014, Pittsburgh, PA





### **Technical Contributors**

### UConn:

Manoj K Mahapatra Rampi Ramprasad Prabhakar Singh Vinit Sharma Boxun Hu Michael Keane

Alfred U:

Scott Misture Doreen Edwards Kyle McDevitt

UCSD:

UCONN.EDU

Nguyen Minh Imran Yashin Assistant Professor in Residence Professor Professor Post-doctoral fellow Post-doctoral fellow Graduate Student

Professor Professor and Dean Graduate Student

Professor Graduate Student



### Outline

- Accomplishments
- Background
- Experimental
  - Role of Humidity and CO2 on LSM and LSCF cathodes
    - Electrochemical performance
    - Post-test analytical study
- Results and Discussion
- Future Work

UCONN.EDU

Acknowledgements





### **Ambient Air Constituents**

Gas	Concentration	
Oxygen	20.9 v%	
Nitrogen	78 v%	
Water	<1 to 3 v%	
Carbon dioxide	350 ppm	
Sulfur dioxide	<1 ppm	
Noble gases	<1 v%	
Particulate matter (PM)	<50 µg/m³	

Air in fuel cell stack and system may also contain component derived impurities such as Cr (from metals and alloys) and Si, B, and alkali (from glass and insulation).





### **Project Objectives**

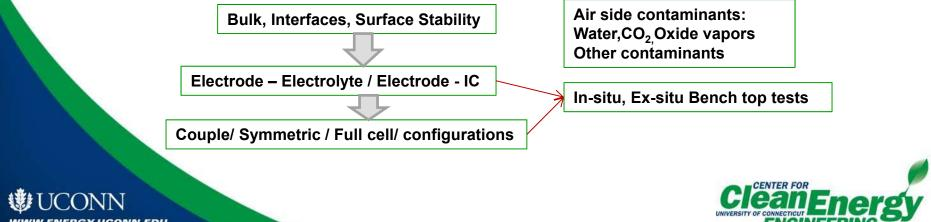
Mechanistic understanding of lanthanum manganite and lanthanum cobaltite cathode degradation in 'real world' air exposure during SOFC operation



Dopants, Electric polarization, Gas phase contaminants ( $H_2O$ ,  $CO_2$ , Cr-vapor species, stoichiometry)

**Tools:** EIS, DC conductivity, XRD, SEM, X-ray absorption spectroscopy, XPS, SIMS, TEM, HTXRD **Compound formation (Solid-solid/solid-gas reactions)** dopants exolution and oxides segregation at surface

- oxides and compounds at interface
- crystal symmetry
- microstructure
- ✓ Micro-cracking and/or delamination



# Background

- In "real world" environment, cathode remains in intimate contact with electrolyte and interconnect at 750-900°C to air which contains H<sub>2</sub>O, CO<sub>2</sub>, H<sub>2</sub>S/SO<sub>2</sub> etc. The nominal intrinsic impurities in air contain ~3% H<sub>2</sub>O, ~400 ppm CO<sub>2</sub> and 0.05-0.15 ppm SO<sub>2</sub>
- Bulk and interfacial stability of cathode due to solid-solid and solid-gas interactions significantly contributes to the performance losses and degradation in planar SOFC stacks.

Two key factors:

- Polarization losses at cathode/electrolyte interface
- Ohmic and contact losses at cathode/ interconnect interface, especially with metallic interconnect
- Poor contact (reduced contact area) between ceramic cells and metallic interconnects (even with use of contact paste) resulting in higher Ohmic loss.

Contributing factors for poor contact:

- ✓ Thermodynamic driving force
- Operating characteristics (temperature distribution, thermal expansion mismatch, impurities in inlet air)
- Formation of interfacial compound and morphology change

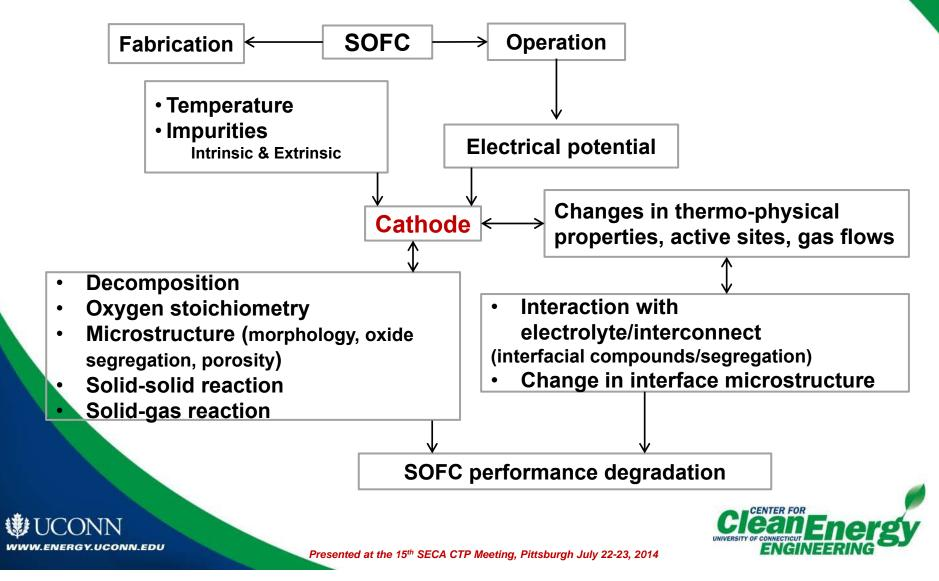
Solid-solid and solid-gas chemical interactions and elemental migration across bulk/interface also increases ohmic resistance due to insulating compounds formation and oxide segregation at the interface cathode/electrolyte and cathode/interconnect interface, and bulk cathode as well as well as at the surface.





# Background

### **Cathode contributions: SOFC performance degradation**



### Accomplishments

- Electrochemical testing of LSM/YSZ/LSM symmetric cells in humidified air and CO<sub>2</sub>/ air has been conducted and post-test analytical study (XRD, SEM-EDS, XPS, FTIR) have been performed.
- □ Electrochemical testing of LSCF/GDC/LSCF symmetric cells in CO<sub>2</sub>/air has been conducted and post-test analytical study (XRD, SEM-EDS) has been performed.
- □ A1500-hour test of the LSM/YSZ/LSM symmetric cell has been performed in 3%  $H_2O$  and 0.5%  $CO_2$  containing air. The findings include:
  - ✓ SrO/Sr(OH)₂ contribute to the cathode electrochemical degradation in humidified air.
  - ✓ Formation of (Sr/La) carbonates lead to the cathode degradation in  $CO_2$ /air.
  - ✓ LSM cathode degradation is more in humidified air than that in  $CO_2/air$ . Cathodic pre-activation in dry air minimizes the degradation. The effect of ≤0.5%  $CO_2$  in air on LSM degradation is not measurable.
- Mechanisms for LSM cathode degradation in humidified air and CO<sub>2</sub>/air have been developed and documented.





### **Technical Findings**

- Presence of H2O and CO2:
- SrO segregates on LSM electrode surface in humidified air.
- Compound formation and segregation increase with water content and electric bias.
- Exposure of LSCF to Air-CO2 (10%) shows degradation. Further structural analysis is in progress.
- Carbonate (Sr/La) reaction products are not expected to form in ambient air (~400ppmCO2).
- Solid-solid and solid-gas interaction also increases ohmic resistance due to insulating compound formation and oxide segregation .
- LSM cathode performance during exposure to Air-CO<sub>2</sub> (10%) shows initial degradation.
- LSM cathode pre-activated in air reduces degradation during subsequent exposure to 10% CO2-air
- Effect of CO<sub>2</sub> on the LSM stability is less pronounced than that of H<sub>2</sub>O.
- Simultaneous exposure of LSM to 3%H<sub>2</sub>O and 0.5% CO<sub>2</sub> in atmospheric air shows degradation. Further analysis is in progress.
- CE/MI interface ohmic resistance a major contributor to stack performance losses
- Stack performance and ohmic resistance not affected by 0.1% CO<sub>2</sub> and saturated H<sub>2</sub>O in air in short term tests
- Coarsening of cathode microstructure, especially cathode surface, in long-term exposure at 800°C (indicating potential of CE/MI interface contact evolution during long-term operation)

#### LSM-YSZ Interactions

- Addition of Ni and (Ni + Ca) to LSM eliminates YSZ phase transformation / degradation in air
- H<sub>2</sub>O presence minimizes YSZ phase transformation
- Ni additions cause ~10%  $La_2Zr_2O_7$  formation. (Ni+Ca) additions cause ~5%  $La_2Zr_2O_7$  formation vs. ~3% for base LSM **computational study**:
- The surface cation chemistry in  $(La, A)MnO_3$  (A = Ca, Sr and Ba) has been studied using first-principles thermodynamics.
- Surface remains significantly enriched with dopants under all realistic conditions.
- Over a wide range of  $T-pO_2$  conditions the cation surface segregation is favored.
- With increasing dopant size the tendency for cation surface segregation increases.

Temperature : 750-850C Time : 100 hrs. to >1000hrs. Bias : 0 &0.5 V H2O level : 0 -10%; CO2 level : 0 - 10% H2O+CO2 : above combination. Air electrode: LSM, LSCF Electrolyte : YSZ, GDC





### Impact and Technical Significance

- Observations and mechanistic understanding of chemical and morphological changes, derived from long term experiments, provide pathway for optimizing SOFC air electrode.
- Long term tests in CO<sub>2</sub> containing air atmospheres show LSM air electrode to remain chemically and structurally stable. Presence of H2O (RT saturated), however, show LSM to be susceptible to morphological changes.
- Studies provide insight into destabilization of YSZ
- The guideline for the selection of dopants obtained from DFT calculation is helpful in selecting suitable dopant and minimize strontium segregation issue.





### **Publications, Outreach**

#### **Publications/Presentations:**

- Boxun Hu, Michael Keane, Manoj K. Mahapatra, Prabhakar Singh" Stability of strontiumdoped lanthanum manganite cathode in humidified air" <u>Journal of Power Sources</u> 248, 196-204, 2014
- Boxun Hu, Manoj Kumar Mahapatra, Michael Keane, Heng Zhang, and Prabhakar Singh "Effect of CO<sub>2</sub> on the Stability of Strontium Doped Lanthanum Manganite Cathode" <u>Journal</u> <u>of Power Sources</u> 268, 404-413, 2014
- 3. Vinit Sharma, M.K. Mahapatra, P. Singh,& R. Ramprasad: Cationic surface segregation in doped LaMnO3, submitted to <u>surface Science</u> 2014
- Manoj K. Mahapatra, Prabhakar Singh, Kyle McDevitt and Scott T. Misture, "Interfacial reactions of Mn-containing cathodes on YSZ electrolytes," <u>Materials Research Society</u> Spring Meeting 2014

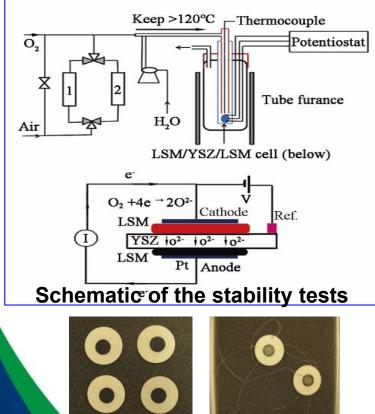
#### **Outreach:**

- . Industries : LG Fuel cells, FCE
- STEM: K-12, Undergraduate internship (2)
- State Organization: CT DEEP
- 4. National Laboratory: PNNL
- 5. Training: 3 Post-doctoral Fellows, 3 Graduate students




#### WW.ENERGY.UCONN.ED

# **Experimental**




2.<u>5 c</u>m

RGY.UCONN.EDU



LSM/YSZ/LSM cells



## Facilities for the stability tests



Screen printing

1. Reactor

- 2. Water Syringe pump
- 3. VMP2 Multichannel potentiostat

Temperature : 750-850C Time : 100 hrs. to >1000hrs. Bias: 0 & 0.5 V H2O level : 0 -10% CO2 level : 0 -10% H2O+CO2 : above comb. Air electrode: LSM, LSCF Electrolyte : YSZ, GDC





### LSM Degradation Mechanism in Humidified Air

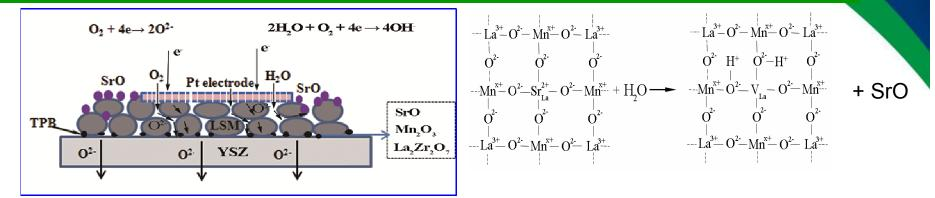


Illustration of the degradation of the LSM electrode in humidified air

A: SrO incorporation in the LSM lattice during activation:  $V_{La}^{\prime\prime\prime}$  + SrO +  $3Mn_{Mn}^{\cdot}$  + e'  $\leftrightarrow$  Sr'<sub>La</sub> + 0.5O<sub>2</sub> +  $3Mn_{Mn}^{x}$  (1)

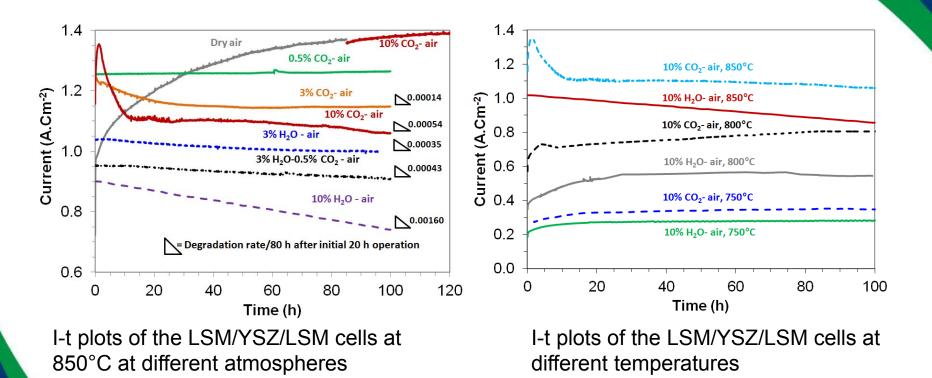
B: SrO segregation from the LSM lattice:  $H_2O + Sr'_{La} + 2O_O \rightarrow SrO + V'''_{La} + 2OH'_O$  (2) without bias  $1.5H_2O + 0.75O_2 + 3e' \rightarrow 3OH'_O + V'''_{La} + V'''_{Mn}$   $Sr'_{La} + 3OH'_O + V'''_{Mn} \rightarrow 1.5SrO + 1.5H_2O + 0.5V'''_{La}$   $Sr'_{La} + 0.5O_2 + 2e' \rightarrow SrO + V''_{La}$  (3)  $Sr'_{La} + 3OH'_O + V'''_{Mn} \rightarrow 1.5SrO + 1.5H_2O + 0.5V'''_{La}$ 

B. Hu, M. Keane, M. K. Mahapatra, P. Singh, Stability of strontium-doped lanthanum manganite cathode in humidified air, J. Power Sources, 248, (2014) 196-204.





### **Electrical Performance of LSM/YSZ/LSM cells**




- H2O in air is more detrimental on the cell performance than CO2 in air.
- CO2 ≤0.5% in air has no/negligible effect.

CONN.EDU

Cell performance degradation is not discernable for 10% CO2 in air for the cell preactivated in air.



# LSM Cathode Morphology in Humidified Air



UCONN.EDU


#### XPS analysis results of the LSM cathodes

Sample	Water%	Sr/La	Sr/(Mn+La)
		Molar ratio	Molar ratio
Pre-test LSM	0	$0.23 \pm 0.01$	$0.13 \pm 0.01$
Post-test LSM	10	$0.34 \pm 0.02$	$0.21 \pm 0.01$
Post-test LSM	20	$0.58 \pm 0.04$	$0.24 \pm 0.01$
Post-test LSM	50	$1.89 \pm 0.09$	$0.76 \pm 0.04$

### Morphology of LSM cathode at 850°C for 100 h without bias and with 0.5 V bias



# LSM Cathode Morphology in CO<sub>2</sub>- Air



### SEM images of the post-test LSM cathode in 10% CO<sub>2</sub>/Air for 100h.

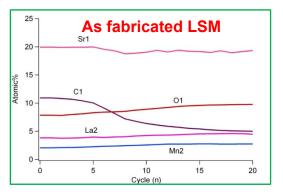
segregation at the cathode surface for as-fabricated sample

JCONN energy.uconn.edu segregation (SrCO<sub>3</sub>) decreases with increase in temperature in 10% CO<sub>2</sub>/air

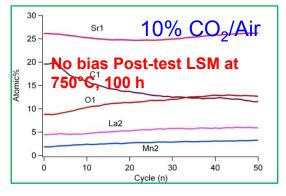


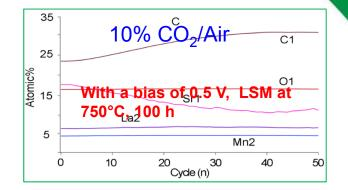
# Spectroscopic study of LSM cathode

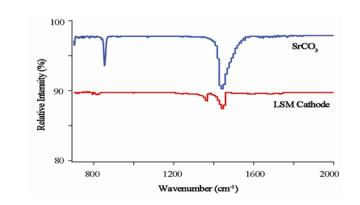
### Auger depth profiling



ENERGY.UCONN.EDU







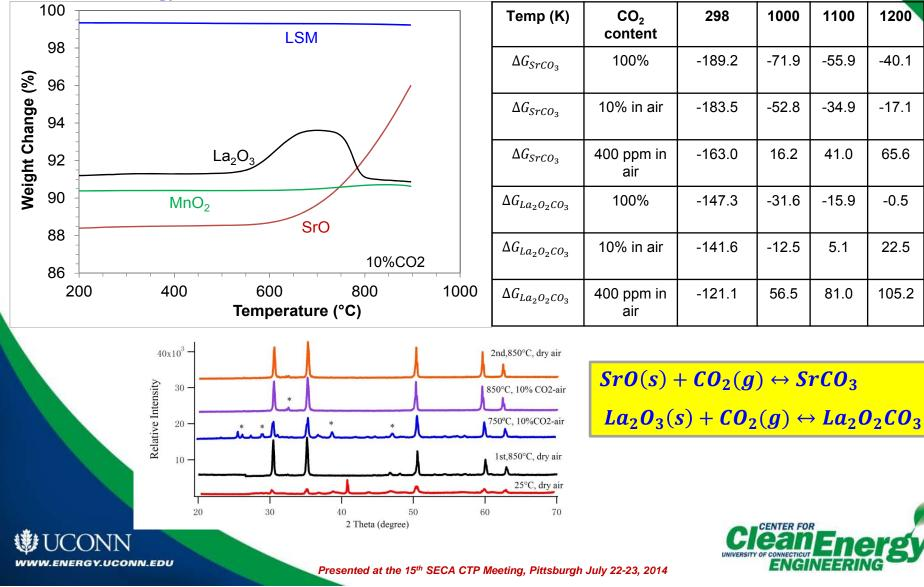
LSM Surface rich in Sr and carbon (about 30-40 nm), indicating the existence of SrCO<sub>3</sub>

FT-IR patterns of the post-test LSM cathode in 10% CO2-air with 0.5 V for 100 h (750C)

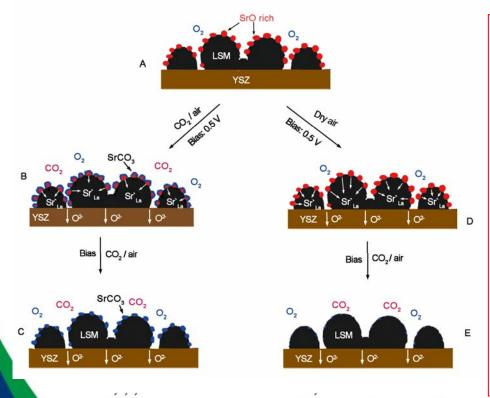


## **Thermochemical Analysis**

#### Gibbs free energy of the carbonate formation



# LSM degradation in CO<sub>2</sub>



 $V_{La,LSM} + SrO + 3Mn_{Mn,LSM} + e' \leftrightarrow Sr_{La,LSM} + O_{o,YSZ}^{x} + 3Mn_{Mn,LSM}^{x}$ 

 $O^x_{O,LSM} + 2Mn^x_{Mn,LSM} + V^{\bullet\bullet}_{O,YSZ} + 2e^{\bullet} \leftrightarrow V^{\bullet\bullet}_{O,LSM} + 2Mn^x_{Mn,LSM} + O^x_{O,YSZ}$ 

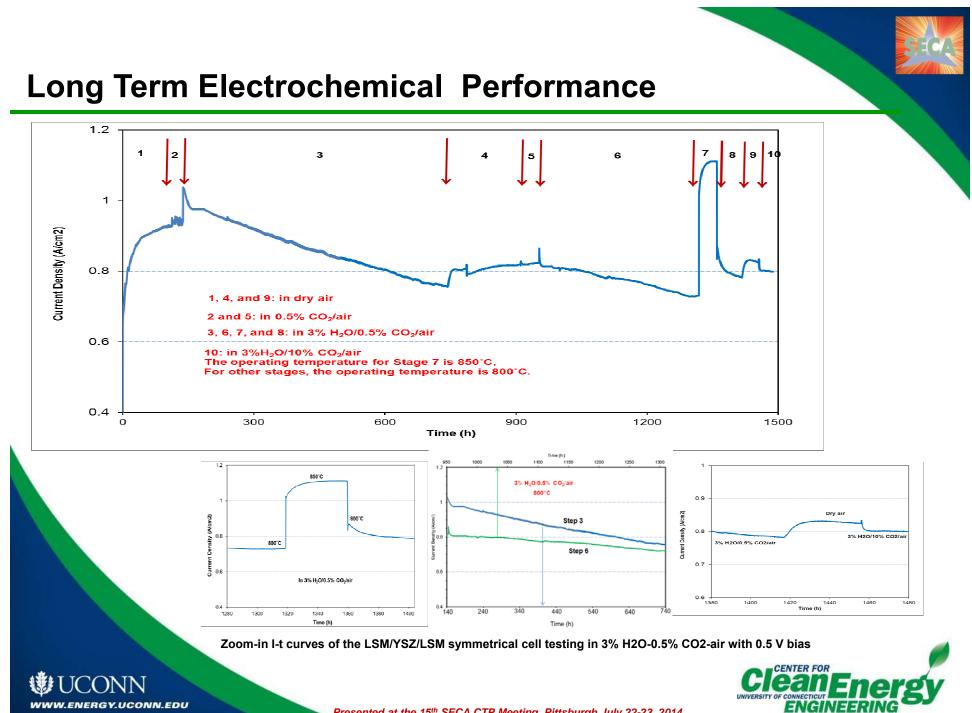
Observation I: The electrical performance of LSM cathode initially increases in  $CO_2$ -air : It is known that the LSM surface is SrO enriched. The change in cathode performance during initial testing in  $CO_2$ -air can be explained similarly as LSM activation mechanism in dry air. With cathodic bias (0.5 V), SrO incorporates into the LSM lattice and oxygen vacancies form at the LSM .

Observation II: The electrical performance of LSM decreases after initial activation and remains unchanged for the remaining test period. SrO at the surface reacts with  $CO_2$  to form  $SrCO_3$  simultaneously with the  $CO_2$  adsorption.  $SrCO_3$  at the surface may block oxygen adsorption sites and subsequent desorption, decreasing the cathode performance. Once the SrO at the surface is incorporated completely into the LSM lattice during activation stage, no more  $SrCO_3$  may form at the surface to block sites for oxygen reduction reaction. As a result, the performance does not degrade further with time.

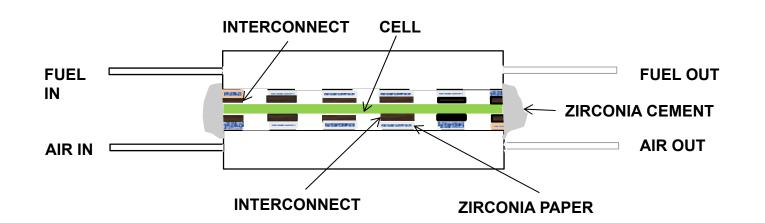
Observation III: The electrical performance of LSM does not decrease in  $CO_2$ -air for the samples pre-activated in air. After the activation of LSM in air, the  $SrCO_3$  content will not increase due to absence of SrO at the LSM surface. As a result, the electrical performance does not decrease.


Boxun Hu, Manoj Kumar Mahapatra, Michael Keane, Heng Zhang, and Prabhakar Singh "Effect of CO<sub>2</sub> on the Stability of Strontium Doped Lanthanum Manganite Cathode" <u>Journal of Power Sources</u> 268, 404-413, 2014





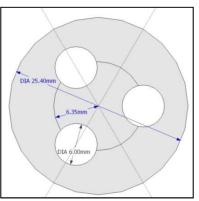
# Single Cell (Ni-YSZ/YSZ/LSM) Stack Setup






Gas Manifolds

CONN nergy.uconn.edu



**Button Cell Design** 

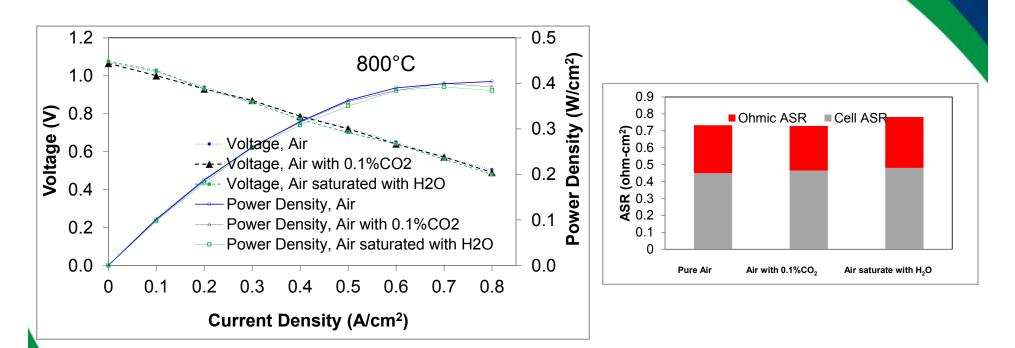


#### Photograph of Fabricated Cells





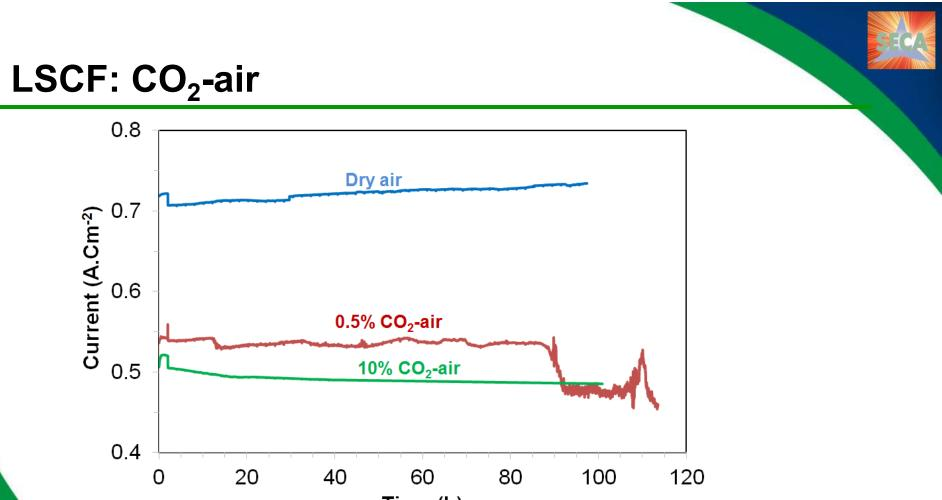
### Performance of Single Cell Stack in different atmosphere



Performance as well as ASR is comparable in air,  $0.1\%CO_2/air$ , and air with  $H_2O$  (~3%)







Time (h)

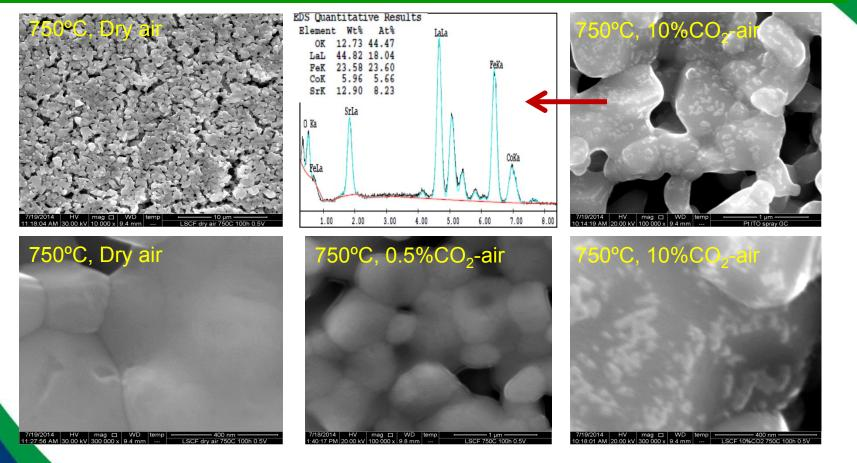
JCONN energy.uconn.edu

I-t plots of the LSCF/GDC/LSCF cells at 750°C with 0.5 V bias



### LSCF Cathode Morphology in Air-CO<sub>2</sub>

JCONN energy.uconn.edu

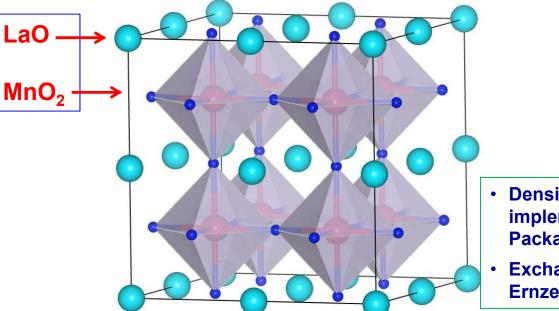


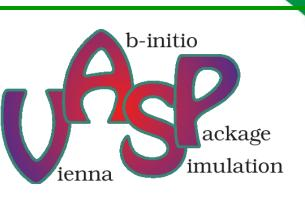
Three LSCF/GDC/LSCF cells have been tested at 750°C with 0.5 V bias for 100 hours. Intent of segregation (Sr /La Carbonate) increases with CO<sub>2</sub> contents in air



## **Computational Details**

UCONN EDU





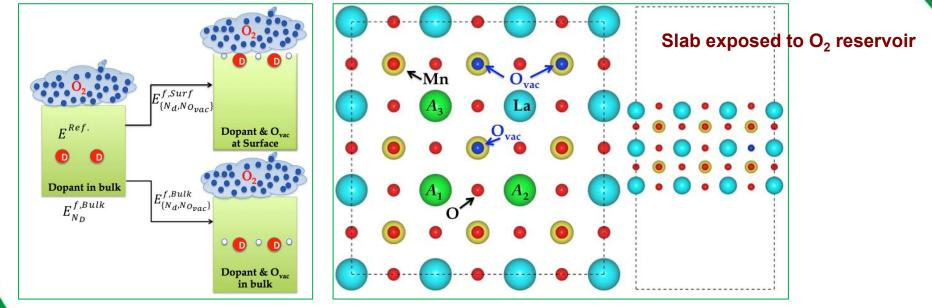
- Density Functional Theory (DFT) as implemented in Vienna *ab initio* Simulation Package (VASP) is used.
- Exchange-Correlation: Perdew-Burke-Ernzerhof (PBE).
- For undoped LMO- MnO<sub>2</sub> terminated surfaces are energetically favored.
- In the presence of dopants LaO-terminated surfaces are favored.
- LaO-terminated (001) surfaces are considered.
- In (3x2) surface unit cell two La atoms are substituted by Sr.





# Surface chemistry of (La, A)MnO<sub>3</sub>

We investigated the surface cation chemistry in  $(La, A)MnO_3$  where A=Ca, Sr or Ba when exposed to pure oxygen using first-principles thermodynamics.



Schematic representation of the surface segregation (La,A)O terminated slab.

NERGY.UCONN.EDU

Formation energy

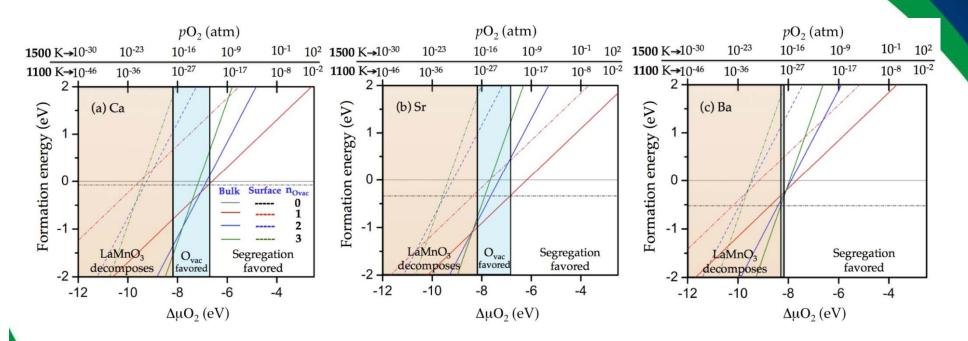
$$E_{\{n_D, n_{Ovac}\}}^{f, Surf/Bulk} = \left(E_{\{n_D, n_{Ovac}\}}^{Surf/Bulk} - E_{\{n_D, n_{Ovac}=0\}}^{Bulk}\right) + \frac{n_{Ovac}}{2}\mu O_2$$

Top-view and side-view of the (La,A)O terminated

(001) surface model.



### Cationic surface segregation under O<sub>2</sub> environment



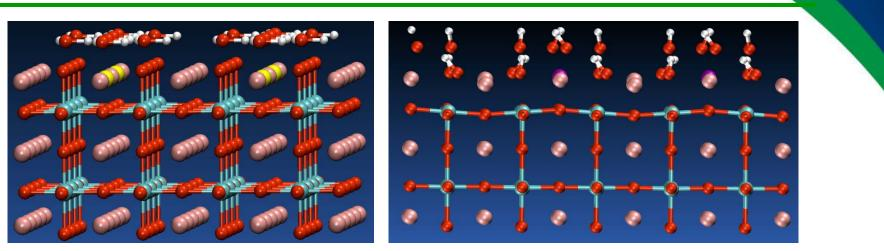
- Surface remains significantly enriched with dopants under all realistic conditions.
- Over a wide range of *T*-*pO*<sub>2</sub> conditions the cation surface segregation is favored.
- Under low O<sub>2</sub> pressures and/or high T the segregation behavior is suppressed.
  With increasing dopant size the tendency for cation surface segregation increases.

Vinit Sharma, M.K. Mahapatra, P. Singh,& R. Ramprasad: Cationic surface segregation in doped LaMnO3, submitted to surface Science 2014

CENTER FOR



### **Model details**



Initial

Final

> The water molecule dissociates into two adjacent hydroxyl groups.

The two hydroxyl groups are tilted toward each other, suggesting the formation of a hydrogen bond.

### Work in progress

JCONN.EDU

Effect of water on cation surface segregation.

How Oxygen vacancies affect the cation surface segregation in presence of water.





### Summary

- The surface cation chemistry in (La,A)MnO<sub>3</sub> (A = Ca, Sr and Ba) has been studied using first-principles thermodynamics.
- Surface remains significantly enriched with dopants under all realistic conditions.
- Over a wide range of  $T-pO_2$  conditions the cation surface segregation is favored.
- Under low  $O_2$  pressures and/or high *T* the segregation behavior is suppressed.
- With increasing dopant size the tendency for cation surface segregation increases.
- Dissociative absorption of water on (La,A)O-terminated surface in energetically more favored.

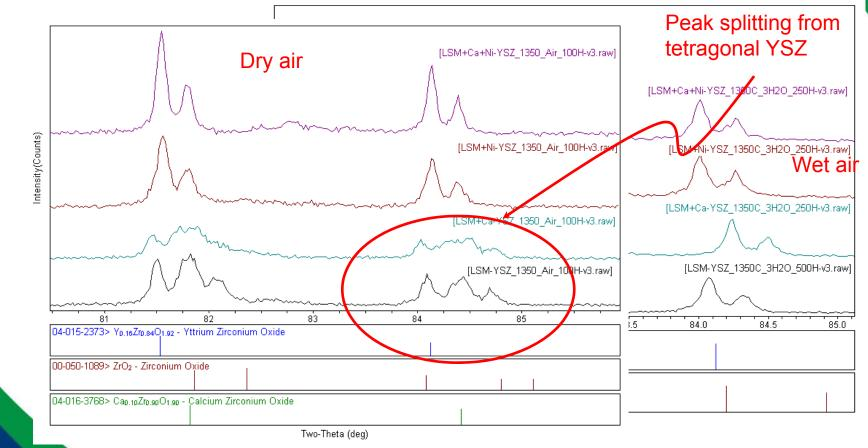




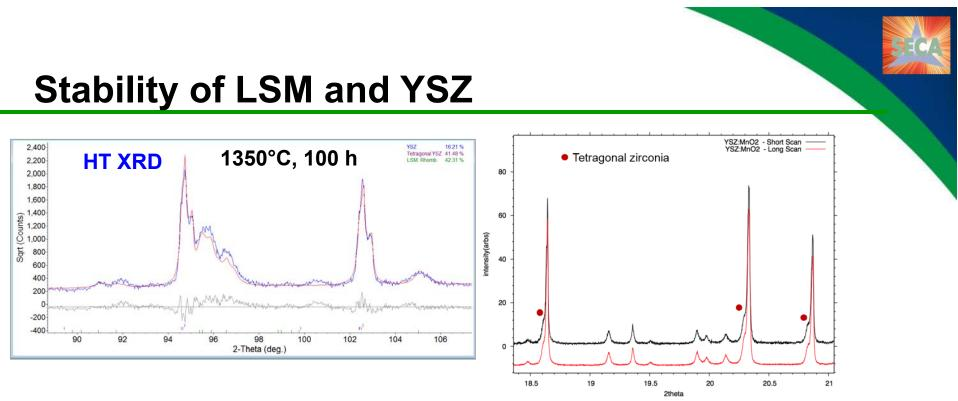
# Impact of 3% H<sub>2</sub>O: Accelerated condition of 1350°C

- Water inhibits the degradation to tetragonal YSZ
- > Ni and Ni + Ca inhibit degradation

ENERGY.UCONN.EDU







Optimized fitting of the pattern

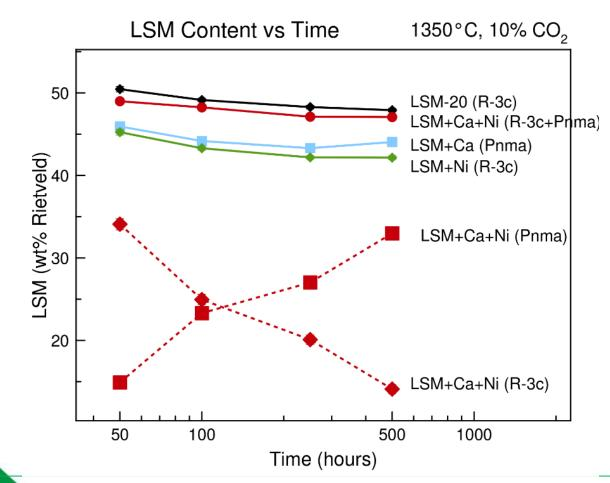
ENERGY.UCONN.EDU

Synchrotron data from BM-11 at APS for the MnO-YSZ sample reacted at 1400°C for 12 hours

Cubic YSZ transforms partially to tetragonal polymorph due to LSM/YSZ and YSZ/MnO<sub>2</sub> interaction



### **Rhombohedral to orthorhombic transformation**

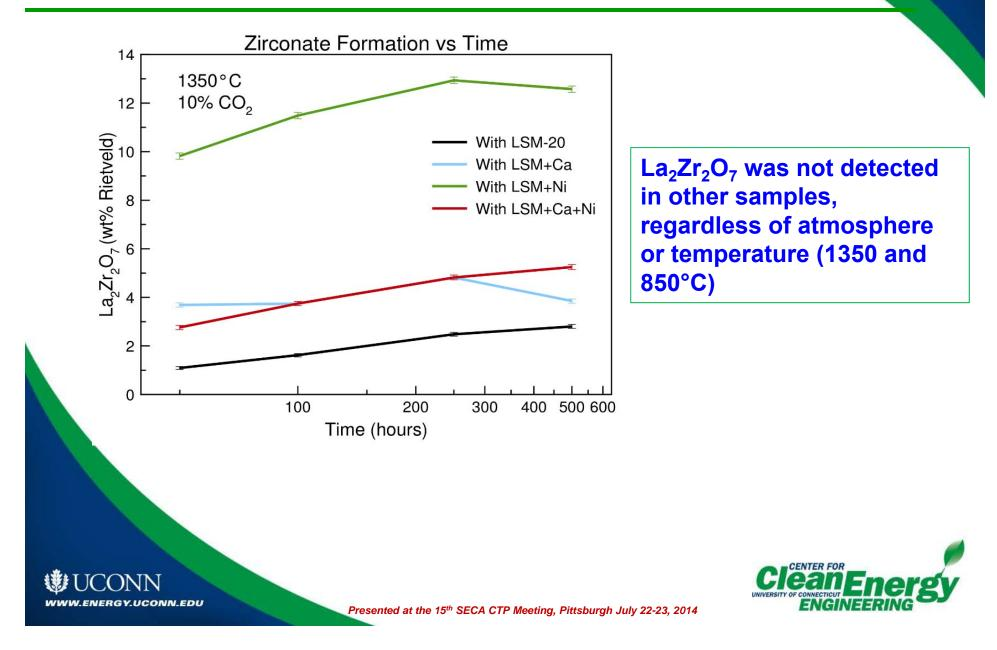


**1350°C**, **10%** CO<sub>2</sub> in air: Ca-modified LSM transforms quickly to orthorhombic. (Ca+Ni) stabilized LSM transform partially to the orthorhombic form over 500+ hours. Probably related to Mn oxidation state changes.





### Ni substitution increases La<sub>2</sub>Zr<sub>2</sub>O<sub>7</sub> formation for 10% CO<sub>2</sub> in air



### **Summary and Conclusions**

- Ambient CO2 level is considered benign for the Sr /La carbonate formation
- Surface segregation of SrO/ SrCO3 have been observed on LSM during exposures to H2O and CO2. Compound formation and segregation increase with water content and electric bias.
- Effect of CO<sub>2</sub> on the LSM stability is less pronounced than that of H<sub>2</sub>O.
- Addition of Ni and (Ni + Ca) to LSM eliminates YSZ phase transformation / degradation in air, however, cause La<sub>2</sub>Zr<sub>2</sub>O<sub>7</sub> formation.
- With increasing dopant size the tendency for cation surface segregation increases.





### **Work in Progress**

- ✓ Electrochemical testing of LSM and LSCF in Air-CO2-H2O atmospheres
- In situ XRD study to precisely detect the phase evolution and structural changes of LSM and YSZ resulting from solid-solid and solid-gas interaction in CO2 and H2O containing air at 850C as well as 1350C for longer duration (>500 h).
- Development of mechanistic understanding of cathode performance degradation
- ✓ DFT modeling to identify suitable dopants to mitigate surface segregation





- Work performed under US DOE Office of Fossil Energy contract DE FE – 0009682
- Drs. Joe Stoffa, Rin Burke, Briggs White and Shailesh Vora for guidance and technical discussion
- Dr. Jeff Stevenson for technical discussion
- Mr. Rich Goettler for technical discussion







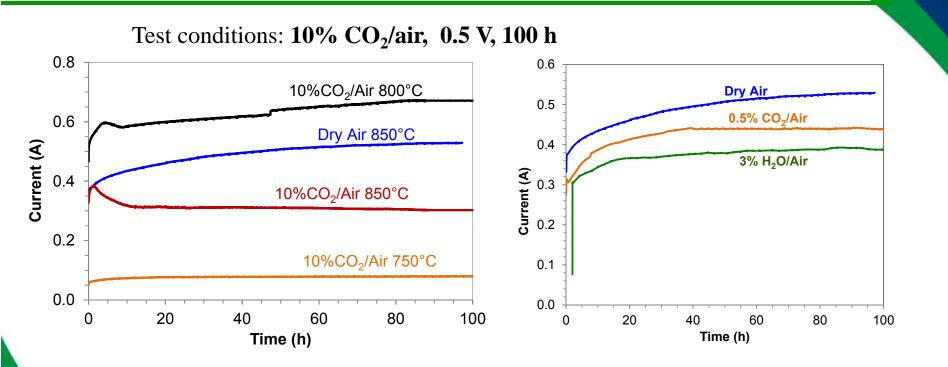
### Thank you





### **Electrical Performance**

CONN.EDU



The performance remains almost stable after initial activation

